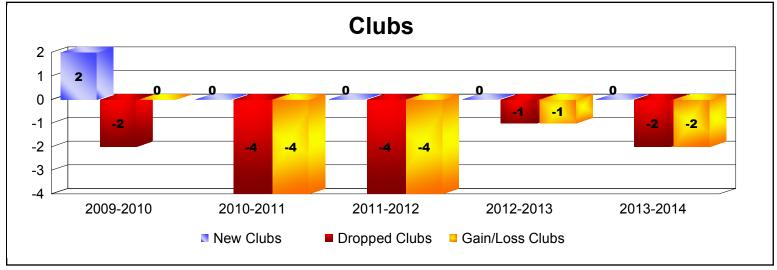
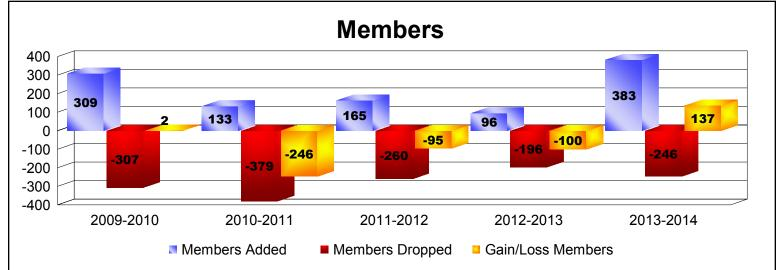
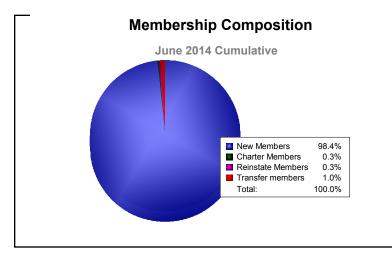
District 330 C

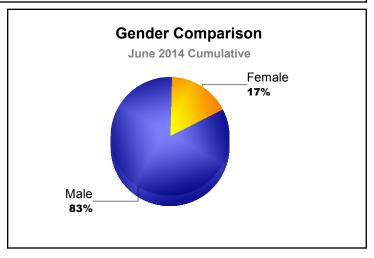
As of June 2014 Cumulative

Year	New Clubs	Dropped Clubs	Gain/ Loss Clubs	New Members	Charter Members	Reinstate Members	Transfer Members	Total Member Added	Total Members Dropped	Gain/ Loss Members
2009-2010	2	-2	0	246	46	1	16	309	-307	2
2010-2011	0	-4	-4	128	1	0	4	133	-379	-246
2011-2012	0	-4	-4	141	0	3	21	165	-260	-95
2012-2013	0	-1	-1	95	0	1	0	96	-196	-100
2013-2014	0	-2	-2	377	1	1	4	383	-246	137
Average	0	-3	-2	197	10	1	9	217	-278	-60









MBR0065 Page 1 of 1 9/2/2014 12:30:37PM